Sun City Summerlin Computer Club Seminar

What's it all about Alexa - 101


Agenda

- What's needed
- Where
- Load App
- Connect
- Enable Skills
- Questions

What you will need:

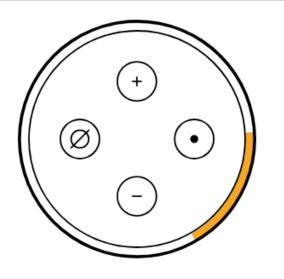
- Amazon Echo device
- Computer/tablet/smart phone for Alexa App
- Fire OS 3.0 or higher
- Android 5.0 or higher
- IOS 9.0 or higher
- Desktop browsers https://alexa.amazon.com
- Amazon Account log in information username and password
- WiFi SSID (name) and password

- o Choose a suitable location for your device
- Plug you AC power adapter into the AC outlet
- o Insert the other end into you Echo Device
- o Sign in or create an Amazon account



© 1996-2018, Amazon.com, Inc. or its affiliates

Wait for the orange light ring on your Alexa



Wait for the orange light

Plug your Echo Dot into a power outlet. After about a minute, when the light turns from blue to orange, tap Continue.

Don't see the orange light ring?

Continue

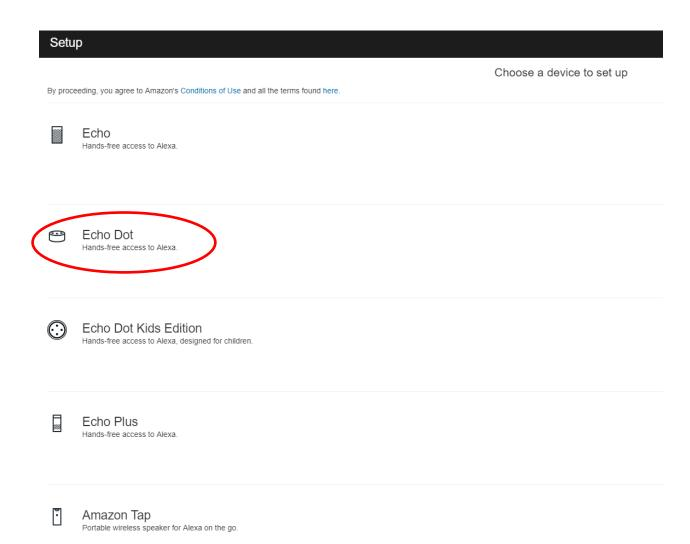
Cancel setup

Don't see the orange light ring?

On the Alexa App:

Home	Settings
Now Playing	Devices
Music, Video, & Books	Set up a new device
Lists	Home Echo Online
Reminders & Alarms	Jeff's Fire TV stick
Contacts	Online
Skills	Jeffrey's Fire Online
Smart Home	This Device
Things to Try	Alexa Preferences
Settings	Music & Media
Help & Feedback	TV Schedules
Not Jeffrey? Sign out	Flash Briefing

Choose your Device



Begin Setup

Begin Echo Dot setup

Let's get your Echo Dot connected to Wi-Fi so you can start using it.

Continue

Cancel setup

Go To WiFi Settings on Alexa App Host Device



Connect your computer to your Echo Dot

Go to your Wi-Fi settings on this computer and select the network of the format Amazon-XXX. It may take up to a minute to display. After connecting to Amazon-XXX, you can continue setup.

Cancel setup

Don't see the orange light ring?

Continue to scan for your WiFi network:

Continue Echo Dot setup

Your computer is connected to your Echo Dot. Tap Continue to scan for nearby Wi-Fi networks.

Continue

Select Your Normal Home WiFi Network

Select your Wi-Fi network

Previously Saved to Amazon. Learn More	
No Wi-Fi networks have been saved.	
Other Networks	
ALS	
ALS-5G-Guest	
ALS-Guest	
ALS-5G	
DIRECT-Mz-FireTV_c3a6	
ALS_2GEXT	
DIRECT-roku-878-835D60	
ALS-5G_5GEXT	
Emmi	
Loki	
Sophie-guest	
Loki5G	
Sophie	
Add a Network	

Connect to Your Home WiFi Network

Select your Wi-Fi network



Save password to Amazon

Allows supported devices to automatically connect to your Wi-Fi in the future. Learn More

Show advanced options



Choose a different network

It will take some time to conncet

Preparing your Echo Dot

Please wait while we connect your Echo Dot to the Internet. This may take a few minutes.

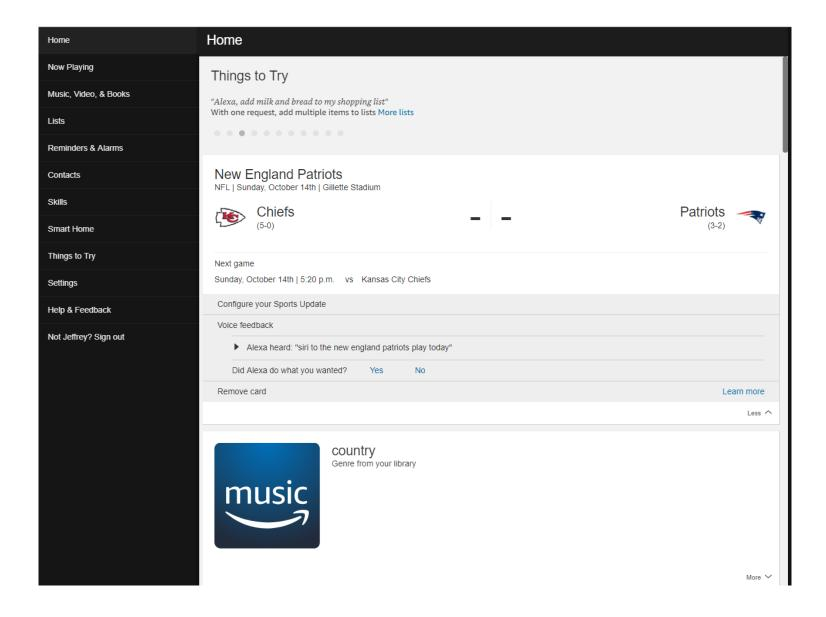
You are now online

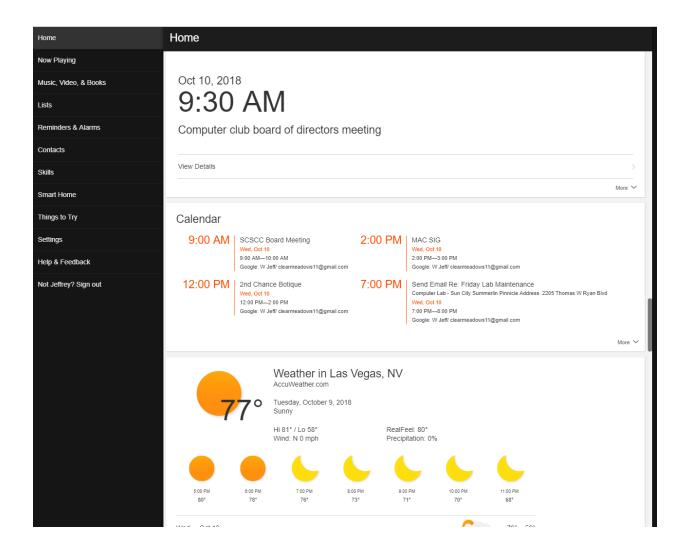
Your Echo Dot is online

Your Echo Dot is now connected to the Internet. Tap Continue to customize your Alexa experience

Continue

Ask Alexa "What time is is it?"









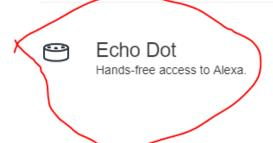
Setup

By proceeding, you agree to Amazon's Conditions of Use and all the terms found here.



Echo

Hands-free access to Alexa.





Echo Dot Kids Edition

Hands-free access to Alexa, designed for children.



Home	Settings
Now Playing	Devices
Music, Video, & Books	Set up a new device Club Online Home Echo Online
Lists	
Reminders & Alarms	
Contacts	
Skills	Jeff's Fire TV stick Online
Smart Home	Jeffrey's Fire Offline
Things to Try	This Device
Settings	Audio Groups
Help & Feedback	Multi-Room Music
Not Jeffrey? Sign out	Alexa Preferences
	Music & Media
	TV Schedules
	Flash Briefing
	FreeTime
	Traffic
	Sports Update